Global D Therapeutic arsenal

twin *kon®* 4 In-Kone® UNIVERSAL In-Kone® PRIMO 3.0 implant



The prosthesis







Partner for your surgery

Global D is a French company which specialises in the design, manufacture and supply of **high quality medical devices** for maxillofacial and pre-implant surgery, orthodontics and dental implantology.

We are passionate about what we do, and we develop **close relationships** with our customers. In addition to our products, which we develop in close collaboration with experienced surgeons, we support all our users in developing their skills. With this in mind we have set up a large network of colleagues, and we offer a variety of events, meetings and training courses to give our customers the opportunity to **share their knowledge**.

We also make every effort to ensure the **professionalism** and **expertise of our teams**, who are responsible for providing advice and service to the surgeons who use our products.

With the remarkable synergy between our areas of activity, we provide high added value in terms of expertise in the field of bone surgery devoted to facial harmony and an attractive smile.



Global D - ZI de Sacuny - 118 av. Marcel Mérieux - 69530 Brignais - FRANCE tel. +33(0)4 78 56 97 00 - fax +33(0)4 78 56 01 63 - www.globald.com



Global D therapeutic arsenal Implants with subcrestal shoulder

The prosthesis

Ranges of prostheses	p.4
In-Kone [®] prosthetic range	p.6
Key principles	p.6
Tightening of prosthetic components	p.7
Healing screws	p.8
Range of components	p.11
Cement-retained prosthesis	p.11
Single screw-retained prosthesis	p.16
Multiple screw-retained prosthesis	p.18
Stabilisation of removable prosthesis	p.23
Prosthesis instruments	p.26
The 3.0 implant prosthetic range	p.28
Indications	p.28
Concept	p.29
Range of components	p.31
The twinkon [®] 4 prosthetic range	p.34
Indications	p.34
Key principles	p.35
Range of components	p.36
Technical information	p.38
TA6V ELI medical titanium alloy, the material of choice for implantology	p.38
The prosthetic connection at the heart of the implantable device	p.40
References	p.42

All prosthetic components as well as ancillary shown here must be cleaned and sterilized before use accordingly to the protocol described in the instructions for use.

The products shown are Medical Devices and as such bear the CE mark in compliance with Directive 93/42/EEC. In France, these devices are not subject to the social security reimbursement scheme.

The medical devices shown may not available for sale in all countries. If you require any further information please contact the Global D sales department.

Please read the instructions before use. If in doubt, please contact the Global D sales department.

Our instructions for use are digital. Please refer to the QR code and the URL link shown on the device label. For the attention of users

Please follow the instructions for use enclosed with the device.

Global D shall not be liable for any failure to comply with its recommendations.

The system of restorations supported on Global D implants must only be used by practitioners who have been trained in implant surgery and prosthetic restoration on implants.

The functionality of the system is only guaranteed if all parts used are original manufactured parts.

Any non-certified "copy" from a manufacturer other than Global D invalidates the right to make any claim in the event of any malfunction of the system.

The user must check thoroughly that new or re-used components are in good condition before inserting them in the mouth.

The user is responsible for checking that the ancillary equipment operates correctly before each surgery. It is the user's responsibility to maintain and sterilise all equipment in accordance with usual practice and the applicable

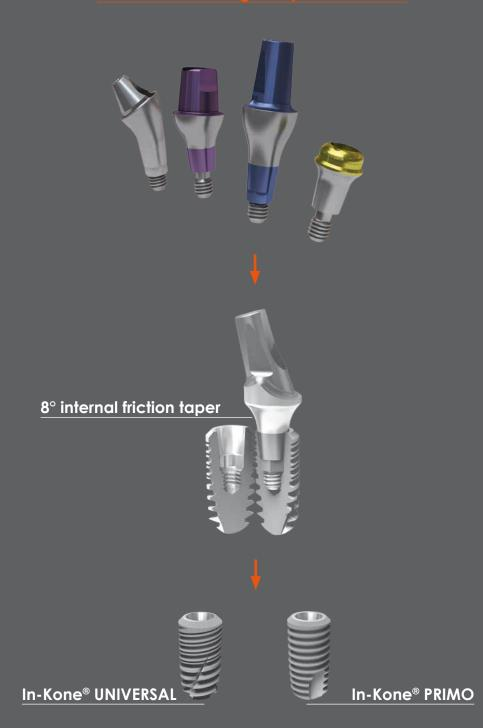
regulations. The user is also responsible for replacing re-usable instruments considered to be defective or unsuitable for correct use of the equipment.

Note: the herbelow In-Kone® UNIVERSAL programme refers to the In-Kone® UNIVERSAL SA2 references


Ranges of prostheses Implants with subcrestal shoulder

In-Kone[®], 3.0[®] and twinKon[®] 4 implants all have a conical prosthetic interface and a cervical shoulder enabling to reduce the risks of mecanical constraints at the bone level. Each implant has its own range of prosthetic parts as indicated below. They allow to answer the majority of clinical situations.

Correspondence between Implants and Prosthetic Ranges



In-Kone® range of prosthesis






Key principles of the In-Kone® prosthesis



Common prosthetic range



Healing screw slightly oversized (d= +0.1mm)



Unique connection for d= 3.5 / 4.0 / 4.5 / 5.0 mm



Aesthetic concave emergence profiles

Signature of the emergence profile

1. A signature adapted to tissue profiles



2. Colour coding and laser marking on screw heads



3. Easy-to-read correspondences between screws and standard components





ref. DVCICI5H4

ref. DFMPDVINK5H4



Tightening of prosthetic components

	Healing screw	Temporary titanium abutment	Profiled abutment	Standard abutment	Short abutment	Direct implant hybrid cylinder	Titanium base	Straight conical abutment 0°	Angled conical abutment	Hybrid cylinder for conical abutment	Ball attachment	Locator®	0° conical abutment fixing screw	screw for QUATTRO burnable & titanium abutment
	Y	ł				V		V	•	Ļ		Ţ		Y
Indication														
Single	•	•			•	•								
Multiple	•								-					
Restoration														
Cement- retained														
Screw- retained		•							•	•				
Removable									•	•				
Torque	Manual or	15 N.cm	15 N.cm	15 N.cm	15 N.cm	15 N.cm	15 N.cm	20 N.cm	15 N.cm	15 N.cm	20 N.cm	20 N.cm	10 N.cm	10 N.cm

Locator® is a trademark. Part manufactured by ZEST ANCHORS CE 0473



Range of components

Healing screws





"Flat-head" screw

"High-head" screw

Periodontal Height	Height	d= 4.0	d= 5.0	d= 6.5
1.5 mm	flat	DVCICI4H1.5	DVCICI5H1.5	DVCICI6.5H1.5
1.5 mm	high	DVCIHCI4H1.5	DVCIHCI5H1.5	DVCIHCI6.5H1.5
2.2 mm	flat	DVCICI4H2.2	DVCICI5H2.2	DVCICI6.5H2.2
2.2 mm	high	DVCIHCI4H2.2	DVCIHCI5H2.2	DVCIHCI6.5H2.2
3 mm	flat	DVCICI4H3	DVCICI5H3	DVCICI6.5H3
3 mm	high	DVCIHCI4H3	DVCIHCI5H3	DVCIHCI6.5H3
4 mm	flat	DVCICI4H4	DVCICI5H4	DVCICI6.5H4
4 mm	high	DVCIHCI4H4	DVCIHCI5H4	DVCIHCI6.5H4
5 mm	flat	DVCICI4H5	DVCICI5H5	DVCICI6.5H5
5 mm	high	DVCIHCI4H5	DVCIHCI5H5	DVCIHCI6.5H5
7 mm	flat	DVCICI4H7	DVCICI5H7	
7 mm	high	DVCIHCI4H7	DVCIHCI5H7	

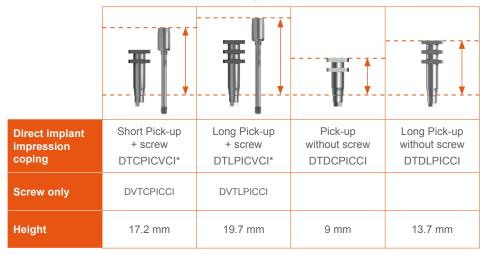
NB: Cover and healing screws are for single use. They may be screwed manually using a 1.2 mm hexagonal screwdriver (hex. wrench ref. DCM1.2C / DCM1.2 / DCM1.2L).

If using a torque wrench, the maximum recommended torque is 10N.cm.



Impression copings

Direct implant impression coping



* Important: Manual screwing (or 10 N.cm max.)

Hex wrenches







DCM1.2C

DCPOPC



Customisation of impression coping directly in mouth











Customisation of impression coping directly in mouth

2 in 1 digital impression copings

Global D digital impression copings can be used with both intraoral cameras for taking optical impressions in the mouth and flatbed scanners for digitising master models in the laboratory. They are made from anodised titanium and can generally be used without powdering.

The digital impression copings can be used for all our CAD/CAM solutions. The interfaces are included in the main CAD software on the market. Our libraries are available on request.

The impression copings of the In-Kone[®] range are available in a **direct implant indexed version** (with or without screw) for designing and making customised pillar abutments.



Range	Reference		Description
D In-Kone [®] implants	DTNVINK	Į į	Titanium digital impression coping for In-Kone® implants, screw-retained + screw
(Single)	DTNDINK		Titanium digital impression coping for In-Kone® implants, monobloc

Implant analog

NB: The latest version of In-Kone[®] Implant analogs (groove on the flat part) can be used on printed models.

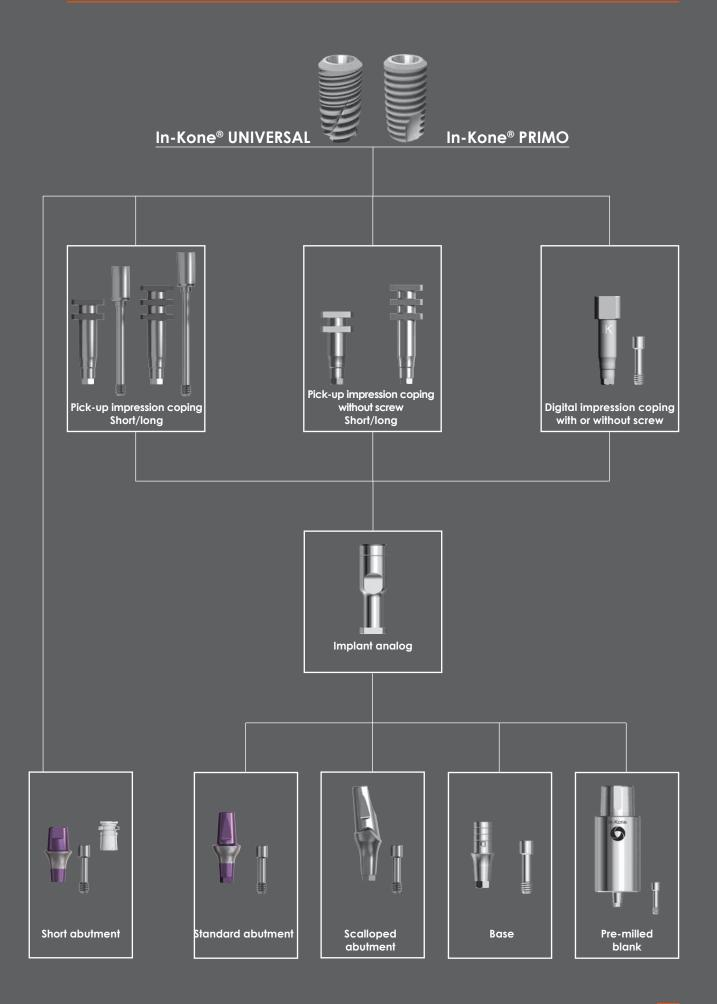


Temporary abutments



These temporary restoration abutments are used only with single or multi-unit restorations that are not splinted.

Cement-retained prosthesis



Standard abutments

Standard abutments are designed for most cement-retained prosthesis indications. Their convex collar gives the lab the option of retouching the collar in the vestibular plan.



C Torque: 15 N.cm

	Periodontal		Emergence diameter (d)				
	height (g)	d= 4.0	d= 5.0	d= 6.5			
	1.5	DFMLTDVCI4H1.5	DFMLTDVCI5H1.5	DFMLTDVCI6.5H1.5			
	2.2	DFMLTDVCI4H2.2	DFMLTDVCI5H2.2	DFMLTDVCI6.5H2.2			
	3.0	DFMLTDVCI4H3	DFMLTDVCI5H3	DFMLTDVCI6.5H3			
	4.0	DFMLTDVCI4H4	DFMLTDVCI5H4	DFMLTDVCI6.5H4			
0°	5.0	DFMLTDVCI4H5	DFMLTDVCI5H5	DFMLTDVCI6.5H5			
	7.0	DFMLTDVCI4H7	DFMLTDVCI5H7				
	1.5	DFMLTAVCI4-7H1.5	DFMLTAVCI5-7H1.5	DFMLTAVCI6.5-7H1.5			
	2.2	DFMLTAVCI4-7H2.2	DFMLTAVCI5-7H2.2	DFMLTAVCI6.5-7H2.2			
🚽 🖷	3.0	DFMLTAVCI4-7H3	DFMLTAVCI5-7H3	DFMLTAVCI6.5-7H3			
	4.0	DFMLTAVCI4-7H4	DFMLTAVCI5-7H4	DFMLTAVCI6.5-7H4			
7°	5.0	DFMLTAVCI4-7H5	DFMLTAVCI5-7H5	DFMLTAVCI6.5-7H5			
	7.0		DFMLTAVCI5-7H7				
	1.5	DFMLTAVCI4-15H1.5	DFMLTAVCI5-15H1.5	DFMLTAVCI6.5-15H1.5			
	2.2	DFMLTAVCI4-15H2.2	DFMLTAVCI5-15H2.2	DFMLTAVCI6.5-15H2.2			
4 w	3.0	DFMLTAVCI4-15H3	DFMLTAVCI5-15H3	DFMLTAVCI6.5-15H3			
	4.0	DFMLTAVCI4-15H4	DFMLTAVCI5-15H4	DFMLTAVCI6.5-15H4			
15°	5.0	DFMLTAVCI4-15H5	DFMLTAVCI5-15H5	DFMLTAVCI6.5-15H5			
	7.0		DFMLTAVCI5-15H7				
	1.5	DFMLTAVCI4-23H1.5	DFMLTAVCI5-23H1.5	DFMLTAVCI6.5-23H1.5			
	2.2	DFMLTAVCI4-23H2.2	DFMLTAVCI5-23H2.2	DFMLTAVCI6.5-23H2.2			
	3.0	DFMLTAVCI4-23H3	DFMLTAVCI5-23H3	DFMLTAVCI6.5-23H3			
	4.0	DFMLTAVCI4-23H4	DFMLTAVCI5-23H4	DFMLTAVCI6.5-23H4			
23°	5.0	DFMLTAVCI4-23H5	DFMLTAVCI5-23H5	DFMLTAVCI6.5-23H5			
	7.0		DFMLTAVCI5-23H7				

Hex wrenches



Scalloped abutments

Created to meet aesthetic demands, scalloped abutments have been designed to accommodate the periodontal environment. The anatomical design of the shoulder has been designed for asymmetrical mucosal profiles, when the palatine thickness is not in line with the vestibular area.



C Torque: 15 N.cm

	Periodontal		Emergence diameter (d)				
	height (g)	d= 4.0	d= 5.0	d= 6.5			
A 1	1.5	DFMPDVINK4H1.5	DFMPDVINK5H1.5	DFMPDVINK6.5H1.5			
5	2.2	DFMPDVINK4H2.2	DFMPDVINK5H2.2	DFMPDVINK6.5H2.2			
N I	3.0	DFMPDVINK4H3	DFMPDVINK5H3	DFMPDVINK6.5H3			
0°	4.0	DFMPDVINK4H4	DFMPDVINK5H4	DFMPDVINK6.5H4			
	1.5	DFMPAVINK4-7H1.5	DFMPAVINK5-7H1.5				
	2.2	DFMPAVINK4-7H2.2	DFMPAVINK5-7H2.2				
W I	3.0	DFMPAVINK4-7H3	DFMPAVINK5-7H3				
7°	4.0	DFMPAVINK4-7H4	DFMPAVINK5-7H4				
Π	1.5	DFMPAVINK4-15H1.5	DFMPAVINK5-15H1.5	DFMPAVINK6.5-15H1.5			
	2.2	DFMPAVINK4-15H2.2	DFMPAVINK5-15H2.2	DFMPAVINK6.5-15H2.2			
VI	3.0	DFMPAVINK4-15H3	DFMPAVINK5-15H3	DFMPAVINK6.5-15H3			
15°	4.0	DFMPAVINK4-15H4	DFMPAVINK5-15H4	DFMPAVINK6.5-15H4			

Hex wrenches

DCM1.2C







DCM1.2L

Short abutments

Short abutments are recommended for the posterior sector, especially in cases of single or non-splinted multiple edentation. They are available in straight or angled (7 and 15°) versions and are not indexed. They are placed directly in the mouth. The anti-rotation effect is achieved by tightening the screw to 15 N.cm. A direct impression is made using the transfer cap specifically designed for this purpose, into which the abutment Analog will be placed. Its use reduces the number of manipulations performed inside the mouth.



C Torque: 15 N.cm

	Periodontal height (g)	Emergence diameter (d)= 4.0 Crown height (h)= 6.0	Emergence diameter (d)= 5.0 Crown height (h)= 4.0
	1.5	DFMCRVCI4H1.5	DFMCRVCI5H1.5
TI TI	3.0	DFMCRVCI4H3	DFMCRVCI5H3
0°	5.0	DFMCRVCI4H5	DFMCRVCI5H5
	1.5	DFMCARVCI4-7H1.5	DFMCARVCI5-7H1.5
di di	3.0	DFMCARVCI4-7H3	DFMCARVCI5-7H3
7°	5.0	DFMCARVCI4-7H5	DFMCARVCI5-7H5
	1.5	DFMCARVCI4-15H1.5	DFMCARVCI5-15H1.5
T T	3.0	DFMCARVCI4-15H3	DFMCARVCI5-15H3
15°	5.0	DFMCARVCI4-15H5	DFMCARVCI5-15H5

	Crown	Emergence diameter (d)		
	height (h)	d= 4.0	d= 5.0	
Protective	4	DCCFMCCI4H4	DCCFMCCI5	
cap*	6	DCCFMCCI4H6	DCCFINCCIS	
Impression cap		DCPFMCCI4	DCPFMCCI5	
	4	DAFMCH4	DAFMCCI	
Abutment analog	6	DAFMCH6	DAFINICCI	

* Implantation under 30 days

Hex wrenches



Titanium bases

Global D titanium bases are designed for making custom zirconia abutments. The custom part is brought back to the base by bonding. Thoses bases can also be used by the laboratory for designing single screw-retained prostheses, using conventional or digital techniques, which are then bonded onto the base.

Diameter 3.8 mm

Reworkable over 2mm



C Torque: 15 N.cm

 Periodontal height (g)	d= 3.8
2	DEVCI3.8H2
3.0	DEVCI3.8H3
4.0	DEVCI3.8H4

Diameter 5.5 mm

Reworkable over 2mm



C Torque: 15 N.cm

	Periodontal height (g)	d= 5.5
	1.5	DEVCI5.5H1.5
	2.2	DEVCI5.5H2.2
Ī	3.0	DEVCI5.5H3
	4.0	DEVCI5.5H4

Extractors and abutment drivers are different for d= 5.5 mm bases, see page 26. Use the DCM1.2H screwdriver*

Original Global D pre-milled blanks

Designed and manufactured in-house, Global D pre-milled blanks are compatible with the **patented S3DEL**** **set-up** and WorkNC Dental software, ensuring our connection systems work together. They enable customised titanium abutments to be made by the laboratory, with the connections guaranteed to comply with our industrial machining specifications.

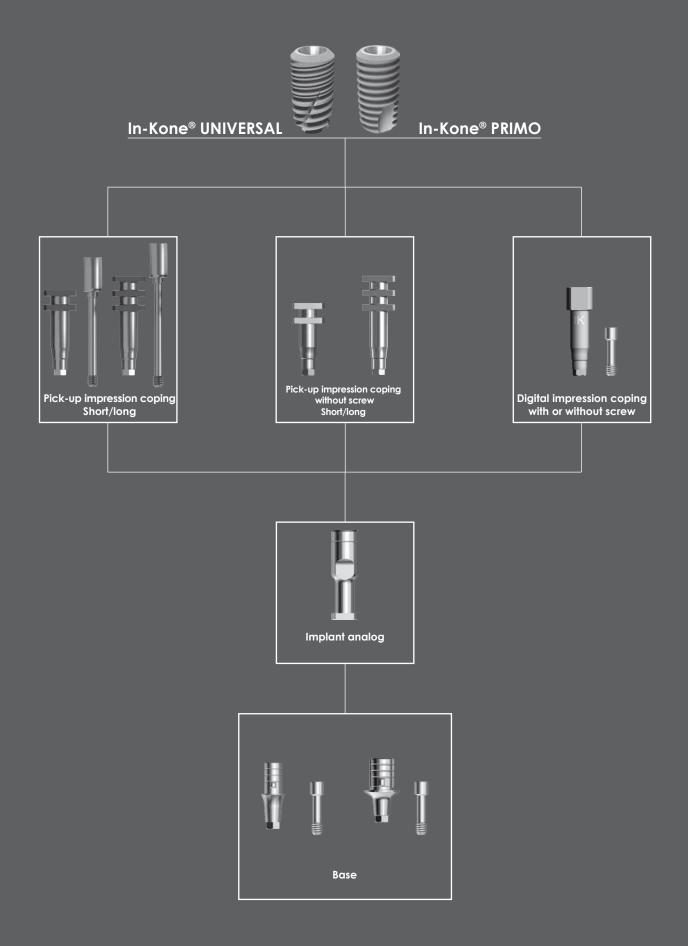




C Torque: 15 N.cm



Single screw-retained prosthesis



Titanium bases

Global D titanium bases are designed for making custom zirconia abutments. The custom part is brought back to the base by bonding. Thoses bases can also be used by the laboratory for designing single screw-retained prostheses, using conventional or digital techniques, which are then bonded onto the base.

Diameter 3.8 mm

Reworkable over 2mm



 Periodontal height (g)	d= 3.8
2	DEVCI3.8H2
3.0	DEVCI3.8H3
4.0	DEVCI3.8H4

Diameter 5.5 mm

Reworkable over 2mm



 Periodontal height (g)	d= 5.5
1.5	DEVCI5.5H1.5
2.2	DEVCI5.5H2.2
3.0	DEVCI5.5H3
4.0	DEVCI5.5H4



Extractors and abutment drivers are different for d= 5.5 mm bases, see page 26. Use the DCM1.2H screwdriver*

Hex wrenches











Multiple screw-retained prosthesis




 Image: 18
 Implants with subcrestal shoulder - The prosthe

Straight conical abutments 0°

Straight conical abutments are indicated for screw-retained bridges and barretained removable prostheses. The abutment can be inserted during the first prosthesis stage and impressions are then taken directly with the Pick-up, Pop-up or digital impression copings.

A cover cap is available to protect the abutment while the bridge is being prepared by the prosthesis maker. If the implant is to be immediately loaded, the use of 6 mm cover caps is recommended.

	Periodontal	Seating diameter (d)
	height (g)	d= 4.3 mm
	1.5	DPCINK4.3H1.5
	2.2	DPCINK4.3H2.2
V	3.0	DPCINK4.3H3
E E	4.0	DPCINK4.3H4
	5.0	DPCINK4.3H5



Hex wrenches

Ш





On conical abutments, use only the latest version of the hex wrench identifiable by the double laser marking.



	Seating diameter 4.3 mm
Pick-up impression coping + screw *	DTIPICVINK4.3
Screw*	DVTIPICINK4.3
Pop-up impression coping + screw *	DTIPOPINK4.3
Analog	DAIINK4.3N
Very high cover cap 8mm**	DCCVINK4.3H8
High cover cap 6mm**	DCCVINK4.3H6
Low cover cap 3mm**	DCCVINK4.3H3
Temporary titanium cylinder**	DGTIVINK4.3
Castable cylinder**	DGCIVINK4.3
Hybrid cylinder**	DGMSGTINK4.3
Base for straight conical abutment + screw**	DEVPC4.3
Polishing cap	DCPAOF4.3-4.7
Prosthesis screw**	DVPIINK
	DVPIINKLABH2
Laboratory screw**	DVPIINKLABH2-8 (x8)
	DVPIINKLABH12
Laboratory guide screw H12**	DVPIINKLABH12-8 (x8)
	DVPILAB4.3H22
Laboratory guide screw H22**	DVPILAB4.3H22-8 (x8)





Hex wrenches



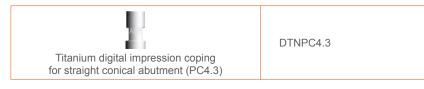


DCPOPC



* Use DCPOPC and DCPOPC-L wrenches ** Use DCM1.2C, DCM1.2 or DCM1.2 L screwdrivers

Digital impression coping



Angled conical abutments

Angled conical abutments are indicated for screw-retained bridges and barretained removable prostheses. These pillar abutments are available in indexed and non-indexed versions. The pillar abutment is inserted during the first prosthesis stage and impressions are then taken directly with the Pick-up and Pop-up impression copings or thanks to digital impression copings. A cover cap is available to protect the pillar abutment while the bridge is being prepared by the prosthesis maker.



	Periodontal	Seating diameter (d)
	height (g)	d= 4.7 mm
	2.5	DPAOFRVINK-17H2.5
P	3.5	DPAOFRVINK-17H3.5
Non indexed 17°	4.3	DPAOFRVINK-17H4.3
	2.5	DPAOFRVINK-30H2.5
	3.5	DPAOFRVINK-30H3.5
Non indexed 30°	4.3	4.3 DPAOFRVINK-30H4.3
	2.5	DPAOFVINK-17H2.5
r	3.5	DPAOFVINK-17H3.5
Indexed 17°	4.3	DPAOFVINK-17H4.3
	2.5	DPAOFVINK-30H2.5
	3.5	DPAOFVINK-30H3.5
Indexed 30°	4.3	DPAOFVINK-30H4.3

Hex wrenches

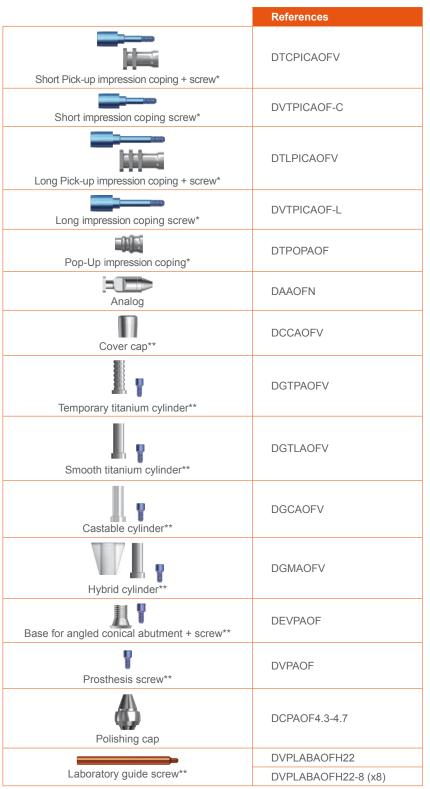






Driver for angled conical abutment





14.1 mm





Hex wrenches





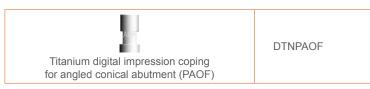


DCPOPC-L

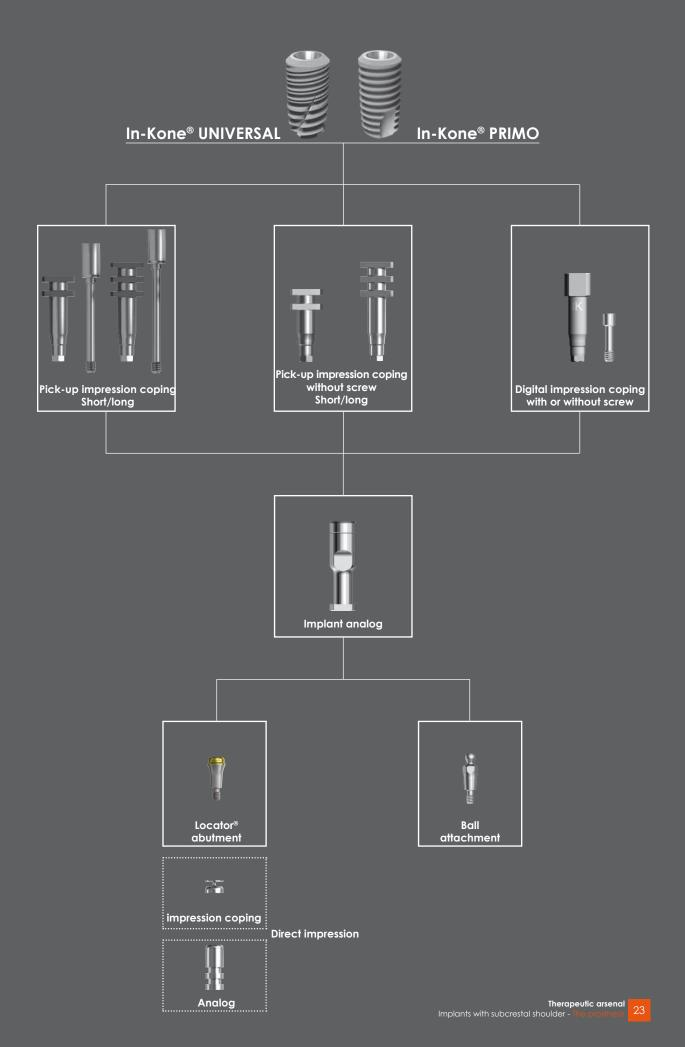
* Use DCPOPC or DCPOPC-L wrenches

** Use the screwdriver DCM1.2C, DCM1.2 or DCM1.2L

Digital impression coping



Removable prosthesis



Ball attachments

This removable abutment is available in one diameter (4 mm) and two transgingival heights. Its 2.25 mm diameter ball is compatible with attachments from various manufacturers*. The abutment is implanted using a 1.2 mm hex screwdriver. The maximum allowable divergence is 15° per implant or 30° between two implants. The DCPIMU screwdriver can be used for changing the abutment.



	Periodontal	Base (d)
	height (g)	d= 4 mm
ត្តិ	3	DPS22CI4H3
*	5	DPS22CI4H5

* list of all the brands compatible with ball attachments on request

Wrenches for screwing and unscrewing



		DDBPELPSTD055890*		Ball's wear depending on
Dalbo	Plus			insert type
		standard replacement	DDBPINSERTSTD*	2.26 à 2.23 mm
inse Inse		Soft tuning	DDBPINSERTRSOFT050*	2.23 à 2.20 mm
Inst		tuning	DDBPINSERTR055687*	2.20 à 2.17 mm

Note: Insert is activated with the activator ref. DDBPCVACT43048

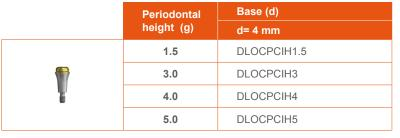
Dalbo[®] is a trademark. Parts manufactured by CENDRES+METAUX C € 0510



Locator® abutments

Locator® abutments are designed to allow impressions to be taken on screwretained abutments.

The laboratory works with attachment analogs, which allows the Locator metal cap to be bonded during prosthesis polymerization. Its ability to self-align makes it easier to take impressions and insert the prosthesis, even if the implants diverge up to 40°.



Locator® is a trademark. Parts manufactured by ZEST ANCHORS (€0473 ZEST



C Torque: 20 N.cm



		Base (d)
		d= 4.0 mm
	Impression coping	DLOCTRANSFERT* (x 4)
	Analog	DLOC4MMANALOG* (x 4)
	Locator female fitting (housing, block-out spacers and retentions)	DLOCATORPACK* (x 2)
	Bag of 4 black inserts	DLOCJ0*
	Bag of 4 blue inserts 688 g	DLOCJ1*
Maximum 20° divergence	Bag of 4 pink inserts 1361 g	DLOCJ2*
	Bag of 4 white inserts 2268 g	DLOCJ3*
	Bag of 4 red inserts 450 g	DLOCJ4*
Maximum 40° divergence	Bag of 4 green inserts 1810 g	DLOCJ5*
	Bag of 4 orange inserts 910 g	DLOCJ6*
*Locator [®] is a trademar	k.	700

*Locator® is a trademark. Parts manufactured by ZEST ANCHORS CE0473



Prosthesis instruments

Prosthesis kit

This kit is designed for use solely in dental surgeries. It consists of a 1.2 mm manual hex screwdriver, two abutment extractors, a manual wrench for impression copings and a torque wrench.



Complete In-Kone® UNIVERSAL prosthesis kit (DPCIKIT)

 Description	Reference
Torque wrench 40N.cm	DCDYN-2*
Extra-short manual wrench for impression coping	DCPOPC
Standard manual hexagonal screwdriver 1.2 mm	DCM1.2
Standard manual extractor for abutments H= 0.7-1.5 and 3	DEMCI2
Long manual extractor for abutments H= 0.7-1.5-3-5 and 7	DEMCI2L
Empty box	DCCIPS

(*) Wrench made by Josef Ganter Gmbh CE

Optional screwdrivers

Description	Reference
Manual hexagonal screwdriver 1.2 mm short	DCM1.2C
Manual hexagonal screwdriver 1.2 mm long	DCM1.2L
Short contra-angle hexagonal screwdriver	DCCA1.2C
Long manual wrench for impression coping	DCPOPC-L
Extra-long manual extractor for abutments H= 0.7-1.5-3-5 and 7	DEMCI2-XL
Standard manual extractor for posterior abutment and base d= 5.5 mm H= 1.5	DEMPCI2-2
Long manual extractor for posterior abutment and base d= 5.5 mm H= 1.5-2.2-3-4	DEMPCI2L-2
Short abutment driver for posterior abutment and base d= 5.5mm	DPFMPCIC-2

Special Locator® instrument

The Locator 3 in 1 wrench can be used for screwing attachments, as well as implanting and removing inserts.

*Locator® is a trademark. Parts manufactured by ZEST ANCHORS CE0473



Manual adapter for contra-angle tip

This device converts a contra-angle instrument into a manual one.





DADMA (length 10 mm)

Abutment driver

This instrument, made only by Global D, allows you to easily and precisely place abutments in the mouth, even in hard-to-access areas.

Abutment extractor

A tool for use either in laboratories or dental surgeries. Used to extract the implanted abutment if needed, without bending or applying any torque to the construct.

Trial abutment kit

This kit of titanium trial abutments consists of abutments with angles of 0°, 7°, 15° & 23° and a 3.0 mm periodontal height. They can be used on the master models in the prosthesis laboratory to validate orders.

Laboratory screws (x8)

For use solely in laboratories, guide screws or laboratory screws are available in direct implant, tapered abutment or angled tapered abutment versions.

Grinding handle

The grinding handle is an essential tool for the laboratory and practitioner allowing for precise retouching of abutments.

Prosthesis screw

This screw is available individually in case it needs to be changed. It is universal for direct implant connections.



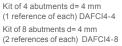
DPFMCIL (length 30 mm) Total length of instrument




DEMCI2 (length 26 mm)* DEMCI2-L (length 31 mm)* DEMCI2-XI (length 39 mm) Total length of instrument.

DEMPCI2-2 (length 24 mm)* DEMPCI2L-2 (length 29 mm)* * Total length of instrument.











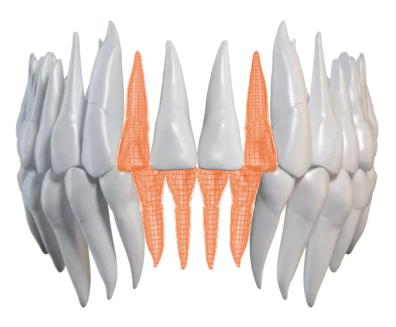




3.0 **implant The prosthesis range**

Indications

The 3.0 implant is a d = 3.0 mm dental implant designed for the restoration of **narrow spaces in the incisor area**.



It is indicated for maxillary lateral incisors and mandibular incisors. In cases of multiple replacement of mandibular incisors, ensure that each tooth is replaced by an implant and avoid bridges.

Contraindications

- Standard to all implant treatment
- Use as a temporary implant
- Canines, pre-molars and molars
- Stabilisation of adjoining prosthesis
- Use of several implants to replace one tooth

Concept

The 3.0 **implant** features a locking system that locks the prosthetic components in the mouth **without any transfixation screws.** The prosthetic parts are locked by morse effect thanks to the activator. If needed, they can be deactivated thanks to the extractor designed for this purpose.

A valuable addition to the therapeutic arsenal, the 3.0 implant has been designed in the same vein as existing implants, namely to help preserve perimplant tissue capital.



1 - Introduction of the abutment



2 - Insertion of the activator





- **3** Activation
- 4 Assembly is activated

Removing abutments : principle of the extractor

The extractor can be used in both the laboratory and the dental surgery to remove the abutment in place, if required, without bending or applying any torque to the assembly. For removal, the extractor is simply screwed into the abutment.





Range of components

Signature of the periodontal profile

The healing screw is an essential component in the restoration phase of the 3.0 implant system as it prepares the prosthetic seating for the final component (3.4 mm diameter). It facilitates the insertion of the prosthetic component.

	Description	Reference
	Healing screw 3.0 d= 3.4, h= 2 mm	DVCITZ3.4H2
	Healing screw 3.0 d= 3.4, h= 4 mm	DVCITZ3.4H4
	Healing screw 3.0 d= 3.4, h= 6 mm	DVCITZ3.4H6





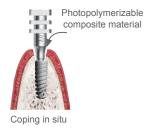
Direct implant impression coping

	Description	Reference
	Pick-up impression coping without screw	DTDCPICTZ
	Implant analog	DATZ

Two direct impression methods can be used to precisely transfer the emergence profile and gingival rim to your prosthesis laboratory.

Customisation of impression coping directly in mouth









directly in mouth

The screw-free **Pick-Up** impression coping is placed directly in the mouth without instruments, using slight manual pressure.

The **access hole** for the impression coping screw can be filled with wax or cotton before taking the impression.

Abutments for temporary restorations

Temporary restoration abutments are used only with single or multi-unit restorations that are not splinted (one implant per tooth). 15 N.cm (maximum) torque.

 Periodontal height (g)	Reference
2 mm	DFMPTZ3.4H2
4 mm	DFMPTZ3.4H4



3.4 mm diameter emergence profile

The abutments for 3.0 implants have been designed to initiate emergence of the future tooth. The 0.4 mm shoulder enables to take the thickness of the porcelain and metal of the prosthesis with an **adjustment of the cervical rim of the crown.** Abutments exist in both straight and 7° and 15° angled versions. They are indicated for single or multiple cement-retained restorations (one implant = one tooth).



Straight abutments

Straight abutments are indicated for **single cement-retained restorations**. Their indications are mainly in the **mandibular incisor area**. The thick sheet metal in the coronal area enables minor modifications to be made without adversely affecting the mechanical strength in this area. The crown section is 6 mm high and is re-touchable over 2 mm.


	Periodontal height (g)	Reference
	1 mm	DFMTZ3.4H1-00
Ļ	2 mm	DFMTZ3.4H2-00
ŀ	4 mm	DFMTZ3.4H4-00
	6 mm	DFMTZ3.4H6-00

7° and 15° angled abutments

Angled abutments are indicated for **single or multiple cement-retained restorations**. Their indications are mainly in the maxillary lateral incisor area. The thick sheet metal in the coronal area enables minor modifications to be made without adversely affecting the mechanical strength in this area.

	7° angled		
	Periodontal height	Reference	
	2 mm	DFMTZ3.4H2-07	
Ē	4 mm	DFMTZ3.4H4-07	
	6 mm	DFMTZ3.4H6-07	

15° angled		
Periodontal height	Reference	
2 mm	DFMTZ3.4H2-15	
4 mm	DFMTZ3.4H4-15	
6 mm	DFMTZ3.4H6-15	






The prosthesis range

Indications

retro-mandibular area

The twin kov[®] 4 is specifically indicated for multiple implants in **severely atrophic retro-mandibular areas**.





Key principles

Vertical positioning of the implant

Ideally, the shoulder of the implant should be positioned slightly subcrestally to enable **bone crimping**.

Prosthetic Iane

Due to its transmucosal collar topped with its external tapered connection, the twin kon^2 4 requires exact positioning to match it with the prosthetic lane.

Screw-retained straight conical abutment

Conical abutment is embedde by friction on the external cone and screwed in the implant thanks to the fixing screw. This assembly benefits from specificities of cone to cone connections.

Conical abutment exist in 2 diameters. For diameter 4.3mm, only one height is available: 2.9mm. For diameter 5.4mm, there are 2 heights available: 2.4mm and 3.4mm. Fixing screw is tightened with a manual hexagonal screwdriver 1.2mm at 20 N.cm.

4.3 mm & 5.4 mm diameter emergence profile

The conical abutments of the twin kon^{e} 4 system have been designed to obtain progressive emergence of the prosthesis. The 5/10th shoulder is wide enough to assist with the passive fit of the bridge framework.

Specific inter-implant spacing

Due to the use of a d= 5.4 mm conical abutment, centre-tocentre inter-implant spacing of at least 7.5 mm is recommended.













Range of components

Cover cap & healing screw

Ċ Manual tightening or torque: 10 N.cm max.

	Description	Reference
¥	Cover cap for twin kon implant	DCCTWK*
U	twin kou° healing screw d= 5 mm, H= 2.6 mm	DVCITWK5H2.6**
U	twin $k \partial u^{\text{e}}$ healing screw d= 5 mm, H= 4 mm	DVCITWK5H4**

 $(^{\star})$ supplied with the implant $(^{\star\star})$ new design available from 4^{th} quater 2020

Conical abutments d= 5.4mm and prosthetic parts

	Description	Reference	Torque
 Control of the second se	twin \widehat{kon}° conical abutment d= 5.4 - H= 2.4 mm	DPCCEH1	
	twin \widehat{Kon}^{e} conical abutment d= 5.4 - H= 3.4 mm	DPCCEH2	
æ	Short Pick-up impression coping for conical abutment	DTCPICVCE	🖒 Manual tightening
	Long Pick-up impression coping for conical abutment	DTIPICVCE	🖒 Manual tightening
× I	Extra-long Pick-up impression coping for conical abutment	DTLIPICVCE	🖒 Manual tightening
-	Conical abutment cover cap	DCCVCE	🖒 Torque: 15 N.cm
	Conical abutment analog	DAICE	
	Castable cylinder for conical abutment	DGCIVCE	🔿 Torque: 20 N.cm
L I	Titanium cylinder	DGTIVCE	C Torque: 20 N.cm
	Hybrid abutment	DGMIVCE	🖒 Torque: 20 N.cm
	Abutment screw	DVPICE	C Torque: 20 N.cm


Conical abutments d= 4.3mm and prosthetic parts

	Description	Reference	Torque
	twin kon° cover cap d= 4.3 mm H= 2.9 mm	DPCTWK4.3	
ID.	twin kon° conical abutment cover cap d= 4.3 mm H= 3 mm	DCCVTWK4.3	🖒 Manual tightening
HAN I	Conical abutment pick-up impression coping d= 4.3 mm + screw	DTIPICVTWK4.3	🖒 Manual tightening
	Conical abutment pop-up impression coping d= 4.3 mm	DTIPOPTWK4.3	🖒 Manual tightening
	Conical abutment digital impression coping d= 4.3 mm	DTNPCTWK4.3	C Manual tightening
	Conical abutment d= 4.3 mm digital analog	DAITWK4.3N	
	Titanium cylinder	DGTIVTWK4.3	C Manual tightening
	Castable cylinder	DGCIVTWK4.3	C Manual tightening
∎∥ <mark>¦</mark>	Hybrid abutment	DGMIVTWK4.3	C Manual tightening
	Titanium base	DEVPCTWK4.3	🗘 Manual tightening

Prosthesis kit

This kit is designed to be used solely in dental surgeries. It consists of a 1.2 mm and a 0.9mm manual hex screwdriver, an extractor for d= 5.4 mm conical abutment, a standard extractor for abutment and d= 4.3 mm conical abutment and a torque wrench.

twin kon° 4 prosthesis kit DPTWK4KIT Empty twin kon° prosthesis box DCCEPS



Désignation	Référence
Extractor for medium twinKon [®] abutment and d= 4.3 conical abutment	DEMCE
Extractor for d= 5.4 twinKon [®] conical abutment	DPEPCCE
Manual standard twinKon [®] hex screwdriver d= 0.9mm	DCM0.9
Manual standard hex screwdriver	DCM1.2
Manual activator for d= 4.3 mm twinKon [®] conical abutment (optional)	DAMPCTWK4.3

Technical information

TA6V ELI (Extra Low Impurity) medical grade titanium alloy, the material of choice for dental implantology


TA6V ELI,

a biocompatible alloy

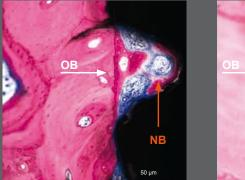
TA6V ELI is a material that complies with the **international standard ISO 5832-3**. The TA6V ELI combines low density, **excellent biocompatibility**, low modulus of elasticity and high mechanical strength, which makes it particularly suitable for the manufacture of dental implants.

SA2 osteoconductive surface treatment

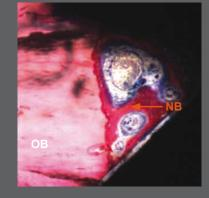
SA2 treatment on the endosseous part of the implants gives the TA6V ELI a surface condition with a double level of osteoconductive roughness.



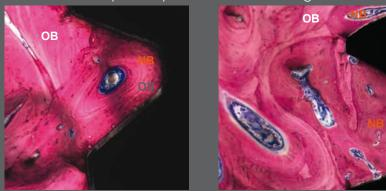
Bone 3 weeks post-implantation on a beagle



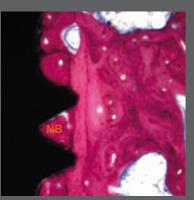





Bone 12 weeks post-implantation on a beagle



Study on beagles carried out by Drs C. Bolle 1-2, P. Exbrayat 2, Gustin M.-P. and B. Grosgogeat 1-2, in collaboration with Dr D. Fau 3. (Analysis method: histology, non-decalcified bone, cutting-grinding).




8 Therapeutic arsenal Implants with subcrestal shoulder - The pro



TA6V ELI, an alloy for high-precision machining

Titanium is a complex material to machine. The hardness of TA6V ELI, compared to that of a more "elastic" grade IV titanium, makes it easier for the material to become detached when being cut. Used with tools that have been specially designed for Global D, **machining precision** can be optimised, which is essential for the biomechanical requirements for implant connections such

as the friction taper used in particular for In-Kone[®], 3.0 implant and twin $kon^{"}$ 4 implants.



Technical information

The prosthetic connection at the heart of the implantable device

Mechanical results

In industrial terms, the mechanical and antibacterial performance of the interface are closely linked to the precise fit between the male and female parts and also linked to **the control of their surface conditions**.




Industrial know-how and medical devices

Design, mechanical tests, clinical validation, manufacture, inspection, recording, traceability, CE marking, storage, supply and monitoring of marketing,...

Global D has a technical setup exclusively devised and customised for the manufacture of dental implants. Our teams of experienced technicians are specially trained on machining medical components. The precision of the cutting conditions enable to master surface conditions at the level of implant connection.

The connections undergo continuous stringent inspection directly on the production lines. The batches are then passed to the inspection department which validates all the critical dimensions. This department has a high-tech setup which enables it to work to an accuracy of approximately +/-5 microns at the connection (the average thickness of a single human hair is 70 microns). Each inspection is recorded and the record kept for the lifetime of the product.



Global D, partner for your success

In-Kone®, high-performance connection

Committed designers
An experienced technical team
Dedicated industrial facilities
Tested assembly
Inspected components
Faultless traceability

Excellent clinical performance every day

Component references

In-Kone[®] prosthesis

Healing screws	
DVCICI4H1.5	In-Kone® low-profile healing screw d= 4 mm H 1.5 mm
DVCICI4H2.2	In-Kone® low-profile healing screw d= 4 mm H 2.2 mm
DVCICI4H3	In-Kone® low-profile healing screw d= 4 mm H 3 mm
DVCICI4H4	In-Kone® low-profile healing screw d= 4 mm H 4 mm
DVCICI4H5	In-Kone® low-profile healing screw d= 4 mm H 5 mm
DVCICI4H7	In-Kone® low-profile healing screw d= 4 mm H 7 mm
DVCICI5H1.5	In-Kone® low-profile healing screw d= 5 mm H 1.5 mm
DVCICI5H2.2	In-Kone® low-profile healing screw d= 5 mm H 2.2 mm
DVCICI5H3	In-Kone® low-profile healing screw d= 5 mm H 3 mm
DVCICI5H4	In-Kone® low-profile healing screw d= 5 mm H 4 mm
DVCICI5H5	In-Kone® low-profile healing screw d= 5 mm H 5 mm
DVCICI5H7	In-Kone® low-profile healing screw d= 5 mm H 7 mm
DVCICI6.5H1.5	In-Kone® low-profile healing screw d= 6.5 mm H 1.5 mm
DVCICI6.5H2.2	In-Kone® low-profile healing screw d= 6.5 mm H 2.2 mm
DVCICI6.5H3	In-Kone® low-profile healing screw d= 6.5 mm H 3 mm
DVCICI6.5H4	In-Kone® low-profile healing screw d= 6.5 mm H 4 mm
DVCICI6.5H5	In-Kone® low-profile healing screw d= 6.5 mm H 5 mm
DVCIHCI4H1.5	In-Kone® high-profile healing screw d= 4 mm H 1.5 mm
DVCIHCI4H2.2	In-Kone® high-profile healing screw d= 4 mm H 2.2 mm
DVCIHCI4H3	In-Kone® high-profile healing screw d= 4 mm H 3 mm
DVCIHCI4H4	In-Kone® high-profile healing screw d= 4 mm H 4 mm
DVCIHCI4H5	In-Kone® high-profile healing screw d= 4 mm H 5 mm
DVCIHCI4H7	In-Kone® high-profile healing screw d= 4 mm H 7 mm
DVCIHCI5H1.5	In-Kone® high-profile healing screw d= 5 mm H 1.5 mm
DVCIHCI5H2.2	In-Kone® high-profile healing screw d= 5 mm H 2.2 mm
DVCIHCI5H3	In-Kone® high-profile healing screw d= 5 mm H 3 mm
DVCIHCI5H4	In-Kone® high-profile healing screw d= 5 mm H 4 mm
DVCIHCI5H5	In-Kone® high-profile healing screw d= 5 mm H 5 mm
DVCIHCI5H7	In-Kone® high-profile healing screw d= 5 mm H 7 mm
DVCIHCI6.5H1.5	In-Kone® high-profile healing screw d= 6.5 mm H 1.5 mm
DVCIHCI6.5H2.2	In-Kone® high-profile healing screw d= 6.5 mm H 2.2 mm
DVCIHCI6.5H3	In-Kone® high-profile healing screw d= 6.5 mm H 3 mm
DVCIHCI6.5H4	In-Kone® high-profile healing screw d= 6.5 mm H 4 mm
DVCIHCI6.5H5	In-Kone® high-profile healing screw d= 6.5 mm H 5 mm

Impression copings and Analogs

DTCPICVCI DTLPICVCI DTDCPICCI DTDLPICCI DTNVINK DTNDINK DACI

Temporary abutments

DFMPVCIH1.5 DFMPVCIH3

Standard abutments

DFMLTDVCI4H1.5 DFMLTDVCI4H2.2 DFMLTDVCI4H3 DFMLTDVCI4H4 DFMLTDVCI4H5 DFMLTDVCI4H7 DFMLTDVCI5H1.5 DFMLTDVCI5H2.2 DFMLTDVCI5H3 DFMLTDVCI5H4 DFMLTDVCI5H5 DFMLTDVCI5H7 DFMLTDVCI6.5H1.5 DFMLTDVCI6.5H2.2 DFMLTDVCI6.5H3 DFMLTDVCI6.5H4 DFMLTDVCI6.5H5 DFMLTAVCI4-7H1.5 DFMLTAVCI4-7H2.2

Short PICK-UP impression coping + screw Long Pick-up impression coping + screw Short Pick-up impression coping, direct Long Pick-up impression coping, direct Titanium digital impression coping for In-Kone® Titanium digital impression coping In-Kone®, monobloc Implant analog

Temporary indexed abutment H 1.5 mm+screw Temporary indexed abutment H 3 mm+screw

Indexed straight abutment d= 4 H 1.5 mm Indexed straight abutment d= 4 H 2.2 m Indexed straight abutment d= 4 H 3 mm Indexed straight abutment d= 4 H 4 mm Indexed straight abutment d= 4 H 5 mm Indexed straight abutment d= 4 H 7 mm Indexed straight abutment d= 5 H 1.5 mm Indexed straight abutment d= 5 H 2.2 mm Indexed straight abutment d= 5 H 3 mm Indexed straight abutment d= 5 H 4 mm Indexed straight abutment d= 5 H 5 mm Indexed straight abutment d= 5 H 7 mm Indexed straight abutment d= 6.5 H 1.5 mm Indexed straight abutment d= 6 H 2.2 mm Indexed straight abutment d= 6.5 H 3 mm Indexed straight abutment d= 6 H 4 mm Indexed straight abutment d= 6.5 H 5 mm Indexed 7° angled abutment d= 4 H 1.5 mm Indexed 7° angled abutment d= 4 H 2.2 mm

Therapeutic arsenal

Implants with subcrestal shoulder - The prosthesis

DFMLTAVCI4-7H3 DFMLTAVCI4-7H4 DFMLTAVCI4-7H5 DFMLTAVCI5-7H1.5 DFMLTAVCI5-7H2.2 DFMLTAVCI5-7H3 DEMI TAVCI5-7H4 DFMLTAVCI5-7H5 DFMLTAVCI5-7H7 DFMLTAVCI6.5-7H1.5 DFMLTAVCI6.5-7H2.2 DFMLTAVCI6.5-7H3 DFMLTAVCI6.5-7H4 DFMLTAVCI6.5-7H5 DFMLTAVCI4-15H1.5 DFMLTAVCI4-15H2.2 DFMLTAVCI4-15H 3 DFMLTAVCI4-15H4 DFMLTAVCI4-15H 5 DFMLTAVCI5-15H1.5 DFMLTAVCI5-15H2.2 DFMLTAVCI5-15H3 DFMLTAVCI5-15H4 DFMLTAVCI5-15H5 DFMLTAVCI5-15H7 DEMI TAVCI6 5-15H1 5 DFMLTAVCI6.5-15H2.2 DFMLTAVCI6.5-15H3 DFMLTAVCI6.5-15H4 DFMLTAVCI6.5-15H5 DFMLTAVCI5-23H5 DFMLTAVCI5-23H3 DFMLTAVCI5-23H5 DFMLTAVCI5-23H7 DFMLTAVCI6.5-23H1.5 DFMLTAVCI6.5-23H2.2 DFMLTAVCI6.5-23H3 DFMLTDVCI6.5-23H4 DFMLTDVCI6.5-23H5 Scalloped abutments DFMPDVINK4H1.5 DFMPDVINK4H2.2 DFMPDVINK4H3 DFMPDVINK4H4 DFMPDVINK5H1.5 DFMPDVINK5H2.2 DFMPDVINK5H3 DFMPDVINK5H4 DFMPDVINK6.5H1.5 DFMPDVINK6.5H2.2 DFMPDVINK6.5H3 DFMPDVINK6.5H4 DFMPAVINK4-7H1.5 DFMPAVINK4-7H2.2 DEMPAVINK4-7H3 DFMPAVINK4-7H4 DFMPAVINK5-7H1.5 DFMPAVINK5-7H2.2 DFMPAVINK5-7H3 DFMPAVINK5-7H4 DFMPAVINK4-15H1.5 DFMPAVINK4-15H2.2 DFMPAVINK4-15H3 DFMPAVINK4-15H4 DFMPAVINK5-15H1.5 DFMPAVINK5-15H2.2 DFMPAVINK5-15H3 DFMPAVINK5-15H4 DFMPAVINK6.5-15H15 DFMPAVINK6.5-15H22 DFMPAVINK6.5-15H3 DFMPAVINK6.5-15H4

Indexed 7° angled abutment d= 4 H 3 mm Indexed 7° angled abutment d= 4 H 4 mm Indexed 7° angled abutment d= 4 H 5 mm Indexed 7° angled abutment d= 5 H 1.5 mm Indexed 7° angled abutment d= 5 H 2.2 mm Indexed 7° angled abutment d= 5 H 3 mm Indexed 7° angled abutment d= 5 H 4 mm Indexed 7° angled abutment d= 5 H 5 mm Indexed 7° angled abutment d= 5 H 7 mm Indexed 7° angled abutment d= 6.5 H 1.5 mm Indexed 7° angled abutment d= 6.5 H 2.2 mmIndexed 7° angled abutment d= 6.5 H 3 mmIndexed 7° angled abutment d= 6.5 H 4 mm Indexed 7° angled abutment d= 6.5 H 5 mm Indexed 15° angled abutment d= 4 H 1.5 mm Indexed 15° angled abutment d= 4 H 2.2 mm Indexed 15° angled abutment d= 4 H 3 mm Indexed 15° angled abutment d= 4 H 4 mm Indexed 15° angled abutment d= 4 H 5 mm Indexed 15° angled abutment d= 5 H 1.5 mm Indexed 15° angled abutment d= 5 H 2.2 mm Indexed 15° angled abutment d= 5 H 3 mm Indexed 15° angled abutment d= 5 H 4 mm Indexed 15° angled abutment d= 5 H 5 mm Indexed 15° angled abutment d= 5 H 7 mm Indexed 15° angled abutment d= 6.5 H 1.5 mm Indexed 15° angled abutment d= 6.5 H 2.2 mm Indexed 15° angled abutment d= 6.5 H 3 mm Indexed 15° angled abutment d= 6.5 H 4 mm Indexed 15° angled abutment d= 6.5 H 5 mm Indexed 23° angled abutment d= 5 H 1.5 mm Indexed 23° angled abutment d= 5 H 3 mm Indexed 23° angled abutment d= 5 H 5 mm Indexed 23° angled abutment d= 5 H 7 mm Indexed 23° angled abutment d= 6.5 H 1.5 mm Indexed 23° angled abutment d= 6.5 H 2.2 mm Indexed 23° angled abutment d= 6.5 H 3 mm Indexed 23° angled abutment d= 6.5 H 4 mm Indexed 23° angled abutment d= 6.5 H 5 mm

Indexed 0° scalloped abutment d= 4 H 1.5 mm Indexed 0° scalloped abutment d= 4 H 2.2 mm Indexed 0° scalloped abutment d= 4 H 3 mm Indexed 0° scalloped abutment d= 4 H 4 mm Indexed 0° scalloped abutment d= 5 H 1.5 mm Indexed 0° scalloped abutment d= 5 H 2.2 mm Indexed 0° scalloped abutment d= 5 H 3 mm Indexed 0° scalloped abutment d= 5 H 4 mm Indexed 0° scalloped abutment d= 6.5 H 1.5 mm Indexed 0° scalloped abutment d= 6.5 H 2.2 mm Indexed 0° scalloped abutment d= 6.5 H 3 mm Indexed 0° scalloped abutment d= 6.5 H 4 mm Indexed 7° scalloped abutment d= 4 H 1.5 mm Indexed 7° scalloped abutment d= 4 H 2.2 mm Indexed 7° scalloped abutment d= 4 H 3 mm Indexed 7° scalloped abutment d= 4 H 4 mm Indexed 7° scalloped abutment d= 5 H 1.5 mm Indexed 7° scalloped abutment d= 5 H 2.2 mm Indexed 7° scalloped abutment d= 5 H 3 mm Indexed 7° scalloped abutment d= 5 H 4 mm Indexed 15° scalloped abutment d= 4 H 1.5 mm Indexed 15° scalloped abutment d= 4 H 2.2 mm Indexed 15° scalloped abutment d= 4 H 3 mm Indexed 15° scalloped abutment d= 4 H 4 mm Indexed 15° scalloped abutment d= 5 H 1.5 mm Indexed 15° scalloped abutment d= 5 H 2.2 mm Indexed 15° scalloped abutment d= 5 H 3 mm Indexed 15° scalloped abutment d= 5 H 4 mm Indexed 15° scalloped abutment d= 6.5 H 1.5 mm Indexed 15° scalloped abutment d= 6.5 H 2.2 mm Indexed 15° scalloped abutment d= 6.5 H 3 mm Indexed 15° scalloped abutment d= 6.5 H 4 mm

Short abutments

DFMCRVCI4H1.5 DFMCRVCI4H3 DFMCRVCI4H5 DFMCRVCI5H1.5 DFMCRVCI5H3 DFMCRVCI5H5 DFMCARVCI4-7H1.5 DFMCARVCI4-7H3 DFMCARVCI4-7H5 DFMCARVCI5-7H1.5 DFMCARVCI5-7H3 DFMCARVCI5-7H5 DFMCARVCI4-15H1.5 DFMCARVCI4-15H3 DFMCARVCI4-15H5 DFMCARVCI5-15H1.5 DFMCARVCI5-15H3 DFMCARVCI5-15H5 DCCFMCCI4H4 DCCFMCCI4H6 DCPFMCCI4 DCCFMCCI5 DCPFMCCI5 DAFMCH6 DAFMCCI

Miscellaneous

DEVCI3.8H2 DEVCI3.8H3 DEVCI3.8H4 DEVCI5.5H1.5 DEVCI5.5H2.2 DEVCI5.5H3 DEVCI5.5H4 DLABPMVINK

Straight conical abutments and secondary parts

DPCINK4.3H1.5	Straight conical abutment 0° H 1.5 mm
DPCINK4.3H2.2	Straight conical abutment 0° H 2.2 mm
DPCINK4.3H3	Straight conical abutment 0° H 3 mm
DPCINK4.3H4	Straight conical abutment 0° H 4 mm
DPCINK4.3H5	Straight conical abutment 0° H 5 mm
DCCVINK4.3H3	Conical abutment cover cap.0° H 3 mm
DCCVINK4.3H6	Conical abutment cover cap.0° H 6 mm
DCCVINK4.3H8	Conical abutment cover cap.0° H 8 mm
DTIPICVINK4.3	Conical abutment Pick-Up impression coping 0° +screw
DTIPOPINK4.3	Conical abutment Pop-Up impression coping 0°
DTNPC4.3	Titanium digital impression coping for straight conical abutment
DAIINK4.3N	Conical abutment analog 0°
DGTIVINK4.3	Conical abutment temporary titanium cylinder 0°+ screw
DGCIVINK4.3	Conical abutment castable cylinder 0° +screw
DGMSGTINK4.3	Conical abutment hybrid cylinder 0° +screw
DCPAOF4.3-4.7	Reversible polishing cylinder

Angled conical abutments and secondary parts

-	
DPAOFRVINK-17H2.5	Non-indexed angled conical abutment, 17° H 2.5 mm
DPAOFRVINK-17H3.5	Non-indexed angled conical abutment, 17° H 3.5 mm
DPAOFRVINK-17H4.3	Non-indexed angled conical abutment, 17° H 4.3 mm
DPAOFRVINK-30H2.5	Non-indexed angled conical abutment, 30° H 2.5 mm
DPAOFRVINK-30H3.5	Non-indexed angled conical abutment, 30° H 3.5 mm
DPAOFRVINK-30H4.3	Non-indexed angled conical abutment, 30° H 4.3 mm
DPAOFVINK-17H2.5	Indexed 17° angled conical abutment H 2.5 mm
DPAOFVINK-17H3.5	Indexed 17° angled conical abutment H 3.5 mm
DPAOFVINK-17H4.3	Indexed 17° angled conical abutment H 4.3 mm
DPAOFVINK-30H2.5	Indexed 30° angled conical abutment H 2.5 mm
DPAOFVINK-30H3.5	Indexed 30° angled conical abutment H 3.5 mm
DPAOFVINK-30H4.3	Indexed 30° angled conical abutment H 4.3 mm
DCCAOFV	Cover cap (6mm)
DTLPICAOFV	Long Pick-up impression coping + screw for conical abutment
DTCPICAOFV	Short Pick-up impression coping + screw for conical abutment

Implants with subcrestal shoulder - The prosthesis

Therapeutic arsenal

Non-indexed short abutment d= 4 H 1.5 mm Non-indexed short abutment d= 4 H 3 mm Non-indexed short abutment d= 4 H 5 mm Non-indexed short abutment d= 5 H 1.5 mm Non-indexed short abutment d= 5 H 3 mm Non-indexed short abutment d= 5 H 5 mm Non-indexed 7° angled short abutment d= 4 H 1.5 mm Non-indexed 7° angled short abutment d= 4 H 3 mm Non-indexed 7° angled short abutment d= 4 H5 mm Non-indexed 7° angled short abutment d= 5 H 1.5 mm Non-indexed 7° angled short abutment d= 5 H 3 mm Non-indexed 7° angled short abutment d= 5 H 5 mm Non-indexed 15° angled short abutment d= 4 H 1.5 mm Non-indexed 15° angled short abutment d= 4 H 3 mm Non-indexed 15° angled short abutment d= 4 H 5 mm Non-indexed 15° angled short abutment d= 5 H 1.5 mm Non-indexed 15° angled short abutment d= 5 H 3 mm Non-indexed 15° angled short abutment d= 5 H 5 mm Protective cap d= 4 mm H 4 mm Protective cap d=4 mm H 6 mmImpression cap d= 4 mm Protective cap d= 5 mm H 4 mm Impression cap d= 5 mm Abutment analog d= 4 mm H 6 Abutment analog d= 5 mm

Titanium base d= 3.8 mm H 2 mm Titanium base d= 3.8 mm H 3 mm Titanium base d= 3.8 mm H 4 mm Titanium base d= 5.5mm H 1.5 mm Titanium base d= 5.5mm H 2.2 mm Titanium base d= 5.5mm H 3 mm Titanium base d= 5.5mm H 4 mm In-Kone pre-milled blank S3DEL DTPOPAOF DTNPAOF DAAOFN DGCAOFV DGTLAOFV DGTPAOFV DGMAOEV DEVPAOF DCPAOF4.3-4.7

Ball attachments

DPS22CI4H3 DPS22CI4H5 **DAPS2.25** DDBPELPSTD055890 DDBPINSERTSTD DDBPINSERTRSOFT050 DDBPINSERTR055687

Locator[®]

DLOCPCIH1.5 **DLOCPCIH3** DLOCPCIH4 DLOCPCIH5 DLOCATORPACK **DLOCJ0** DLOCJ1 DLOCJ2 DLOCJ3 DLOCJ4 DI OCJ5 DLOCJ6 DLOCTRANSFERT DLOC4MMANALOG

Prosthesis instruments

Prosthesis kit DPCIKIT DCCIPS

Screwdrivers and wrenches

DCM1.2C DCM1.2 DCM1.2L DCCA1.2C DCCA1.2 DCDYN-2 DCPOPC DCPOPC-L DTLOCAT

Drivers / Extractors

DPPAOF DPFMCIC DPFMCIL DFMCI2 DEM12L DEMC12-XL **Trial abutments** DAFCI4-4

DAFCI4-8

DVPCI DVTLPICCI DVTCPICCI DVTPICTZ **DVPLABCIH2-8** DVPLABCIH12-8 **DVPIINK** DVTIPICINK4.3 DVPIINKLABH2 **DVPIINKLABH2-8 DVPIINKI ABH12** DVPIINKLABH12-8 DVPIPLAB4.3H22

Pop-Up impression coping for conical abutment Titanium digital impression coping for angled conical abutment Abutment analog for conical abutment Castable cylinder + screw for conical abutment Smooth titanium cylinder + screw for conical abutment Temporary titanium cylinder + screw for conical abutment Hybrid cylinder for conical abutment Tibase for conical abutment + screw Reversible polishing cap for conical abutment

Ball abutment Ø2.2 H 3 mm Ball abutment Ø2.2 H 5 mm Ball abutment analogs 2,25 (x 2) Dalbo Plus kit (housing + insert + block-out spacer) Standard replacement insert Soft tuning insert Tuning insert

Locator® In-Kone® abutment H1.5mm Locator® In-Kone® abutment H3mm Locator® in-Kone® abutment H 4 mm Locator® In-Kone® abutment H5mm

Female In-Kone® fitting x 2

Bag of 4 black In-Kone® inserts Bag of 4 blue In-Kone® inserts 668g 20° Bag of 4 pink In-Kone® inserts 1361g 20° Bag of 4 white In-Kone® inserts 2268g 20 ° Bag of 4 red In-Kone® inserts 450g 40° Bag of 4 green In-Kone® inserts 1810g 40° Bag of 4 green In-Kone® inserts 910g 40° 4 In-Kone® Locator® impression copings 4 In-Kone® Locator® analogs

Full prosthesis kit

Empty prosthesis box

Short manual hexagonal screwdriver 1.2 mm L 9 mm Standard manual hexagonal screwdriver 1.2 mm L 15 mm Long manual hexagonal screwdriver 1.2 mm L 20 mm Short contra-angle hexagonal screwdriver 1.2 mm L 18 mm Standard contra-angle hexagonal screwdriver 1.2 mm L 26 mm Torque wrench Short manual impression coping wrench Long manual impression coping wrench 3 in 1 screwdriver

Driver for angled conical abutment Short abutment driver, L 17 mm Long abutment driver, L 23 mm Standard manual extractor for abutments, L 17 mm Long manual extractor for abutments L 23 mm Extra-long manual extractor for abutments, L 30 mm

4 FM straight and 7°15°23° angled trial abutments

8 FM straight and 7°15°23° angled trial abutments

Screws supplied individually or per package

Prosthesis screw Long screw for Pick-Up impression coping Short screw for Pick-Up impression coping Pick-Up 3.0 impression coping screw Package of 8 laboratory screws H 2 mm Package of 8 guided screws H1 2 mm Screw for conical abutment cylinder 0° Screw for Pick-up conical abutment 0° Laboratory screw conical abutment 0° H 2 mm Laboratory screw conical abutment 0° H 2 mm (x 8) Guide screw conical abutment 0° H 12 mm Guide screw conical abutment 0° H 12 mm (x 8) Laboratory screw, d= 4.3 conical system H 22 mm

DVPIPLAB4.3H22-8 DVPAOF DVTPICAOF-C DVTPICAOF-L DVPLABAOFH22 DVPLABAOFH22-8

Miscellaneous

amp Dadma Dcpimu

3.0 implant prosthesis

DVCIT73 4H2 DVCITZ3.4H4 DVCITZ3 4H6 DTDCPICT7 DATZ DFMPTZ3.4H2 DFMPTZ3.4H4 DFMTZ3.4H1-00 DFMTZ3.4H2-00 DFMTZ3.4H4-00 DFMTZ3.4H6-00 DFMTZ3.4H2-07 DFMTZ3.4H4-07 DFMTZ3.4H6-07 DFMT73 4H2-15 DFMTZ3.4H4-15 DFMTZ3.4H6-15 DFMT7 DAMTZ

Laboratory screw, d= 4.3 conical system H 22 mm (x8) Screw for hybrid titanium castable cylinders Short screw for Pick-Up impression coping Long screw for Pick-Up impression coping Laboratory screw angled conical abutment, H 22 mm Laboratory screw angled conical abutment H 22 mm (x 8)

Grinding handle Manual adapter for contra-angle tip Universal manual wrench for ball abutment

3.0 healing screw - d= 3.4 H 2 mm 3.0 healing screw - d= 3.4 H 4 mm 3.0 healing screw - d= 3.4 H 6 mm 3.0 short Pick-up impression coping, direct 3.0 implant analog 3.0 indexed temporary abutment - d= 3.4 H 2 mm 3.0 indexed temporary abutment - d= 3.4 H 4 mm 3.0 abutment - straight d= 3.4 H 1 mm 3.0 abutment - straight d= 3.4 H 2 mm 3.0 abutment - straight d= 3.4 H 4 mm 3.0 abutment - straight d= 3.4 H 6 mm 3.0 abutment - angled 7° d= 3.4 H 2 mm 3.0 abutment - angled 7° d= 3.4 H 4 mm3.0 abutment - angled 7° d= 3.4 H 6 mm 3.0 abutment - angled 15° d= 3.4 H 2mm 3.0 abutment - angled 15° d= 3.4 H 4mm 3.0 abutment - angled 15° d= 3.4 H 6mm 3.0 manual abutment extractor 3.0 manual abutment activator

twinkow[®] 4 prosthesis

DCCTWK twinKon® cover cap d= 4.3 mm H 2.9 mm (supplied with the implant) DVCITWK5H2.6 twinKon® healing screw d= 5 mm, H=2.6 mm DVCITWK5H4 twinKon® healing screw d= 5 mm, H=4 mm DPCTWK4.3 twinKon® cover cap d= 4.3 mm H 2.9 mm DCCVTWK4.3 twinKon® conical abutment cover cap d= 4.3 mm H 3 mm DTIPICVTWK4.3 Conical abutment pick-up impression coping d= 4.3 mm + screw DTIPOPTWK4.3 Conical abutment pop-up impression coping d= 4.3 mm DTNPCTWK4.3 Conical abutment digital impression coping d= 4.3 mm DAITWK4.3N Conical abutment d= 4.3 mm digital analog DGTIVTWK4.3 Titanium cylinderr DGCIVTWK4.3 Castable cylinder DGMIVTWK4.3 Hybrid abutment DEVPCTWK4.3 Titanium base DTCPICVCE Short Pick-up impression coping for conical abutment DTIPICVCE Long Pick-up impression coping for conical abutment DTLIPICVCE Extra-long Pick-up impression coping for conical abutment DPCCEH1 twinKon® conical abutment d= 5.4 mm H 2.4 mm DPCCEH2 twinKon® conical abutment d= 5.4 mm H 3.4 mm DCCVCE Conical abutment cover cap DAICE Conical abutment analog DGCIVCE Castable cylinder for conical abutment DGTIVCE Titanium cylinder DGMIVCE Hybrid abutment DVPICE Abutment screw DPCEKIT twinKon® prosthesis kit DCCEPS Empty twinKon® 4 prosthesis box DPFPCCF Abutment driver/extractor DCDYN-2 Universal torque wrench DCM1.2 Standard universal manual screwdriver, hexagonal, d=1.2 mm DAMPCTWK4.3 Manual activator for d= 4.3 mm twinKon® conical abutment DEMCE Extractor for medium twinKon® abutment and d= 4.3 conical abutment

Global D therapeutic arsenal



Implants with subcrestal shoulder Surgery



Digital Solutions



twinKon® Biological signature



Ultimate Guided Surgery Protocol



In-Kone® Surgery manual



twinKon®4 Surgery manual



twinKon® Surgery manual



Compendium Vol.1



Compendium Vol.2



Compendium Vol.3

Fields of application

Implantology Oral surgery Pre-implant surgery Orthognathic surgery Reconstructive surgery Facial trauma surgery Cancer surgery Craniomaxillofacial surgery Orthodontics Training



ZI de Sacuny 118 avenue Marcel Mérieux 69530 Brignais France

tel. +33 (0)4 78 56 97 00 fax +33 (0)4 78 56 01 63

www.globald.com

A MENIX group company